

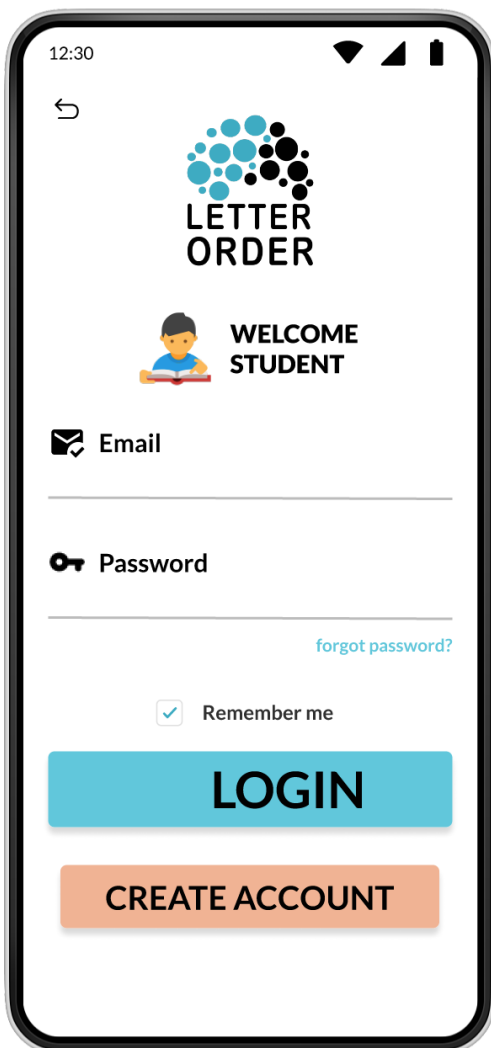


Log in

Once you have created your account as an interventionist, we will log in with the email and password that we previously added when we created our account. If you do not have an account yet, [create it](#).

Log in

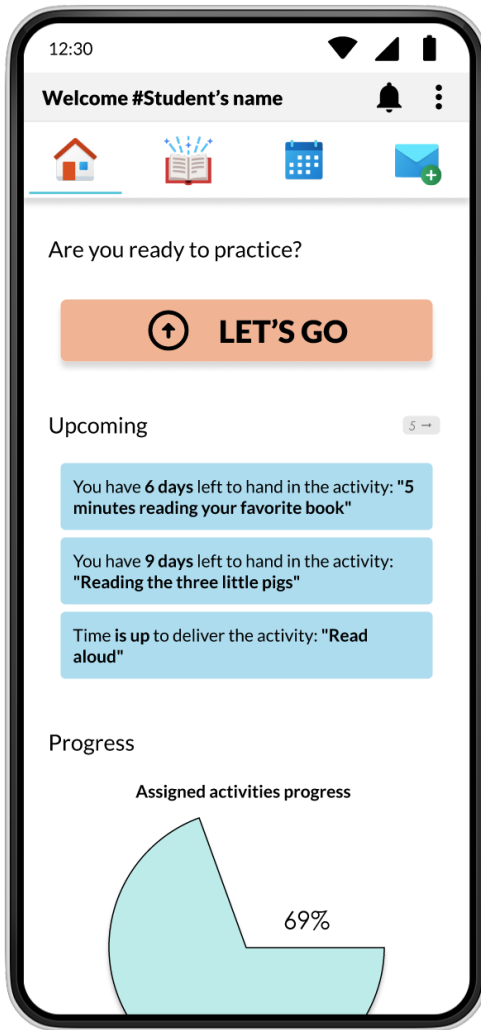
1. Tap  **STUDENT**
2. Enter your previously registered email  **Email** [name-example@example.com](#)
3. Enter the password you have created  **Password** (write it down somewhere or save it in a password manager for your convenience).



4. Tap ☒ **Remember me** if you want your account to be remembered when you log into the application and be easily accessible.

5. Tap on  .

Now you can start using your account.



Revision #1

Created 18 May 2023 19:48:39 by Maria Valencia

Updated 18 May 2023 19:53:32 by Maria Valencia