

# My profile



In your profile you can find your information to display as student. Who is your teacher, your profile picture, your student code, information about your parents.

- [My profile](#)
- [Student code](#)


# My profile

In your profile you can find your information to display as student.




---

To visit your profile you must tap on the top right icon with three vertical dots  which is next to the notifications icon .

A menu will be displayed, in which you must tap

 My profile

Once there in your profile you will be able to find your information:

- Add or change your profile picture
  1. Tap on your profile picture 
  2. Choose between taking a photo and uploading an image from your files.
  3. Once you have selected the image tap "Done" and your image will be uploaded to your profile.
- Change your password
  1. Tap on the edit icon next to your email and password 
  2. The new window will ask you to enter your current password, a new password and repeat the new password.  
*(If you need to change your email address you can contact us at [support@letterorder.com](mailto:support@letterorder.com))*
  3. Tap  button. The legend "Your password has changed" confirms the change.
- Your student code: which you can share with your teacher and parents so the accounts can be linked and interact.
- Linking: Where you can enter the teacher's code to link their accounts and start interacting.

# Student code

The student code is the code that identifies you as a Letter Order user and allows you to link your account with your parents and a teacher who will guide you through the learning path you are going through.



---

## My code


You will be able to share your code with:

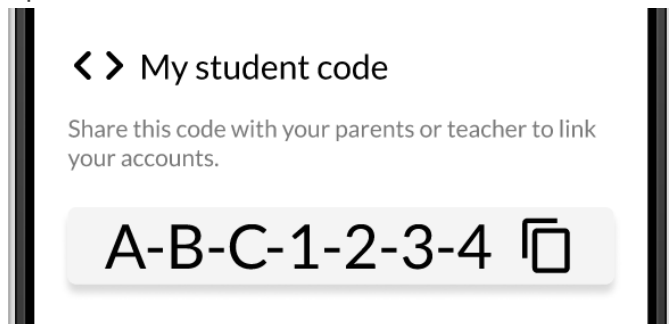
- Parents
- Teachers

To copy your student code:

1. Go to your profile. Tap on the top right icon with three vertical dots  which is next to the notifications icon .

2. A menu will be displayed, in which you must tap

3. Tap 



4. Your code will be copied to your clipboard.
5. Dictate or share the code with parents or teachers.
6. Wait to be added.

Once you are added by a teacher, it will be displayed on your profile.

12:30



## Profile



**Charlie Doe Smith**

Grade: 3th grade

Age: 9 years



Daniel\_00@example.com



\*\*\*\*\*



## < > My student code

Share this code with your parents or teacher to link your accounts.

A-B-C-1-2-3-4



## ↔ Linking

### Teacher



**Jane Doe**

Experience: 6 years

Age: 46 years



You are his student.

