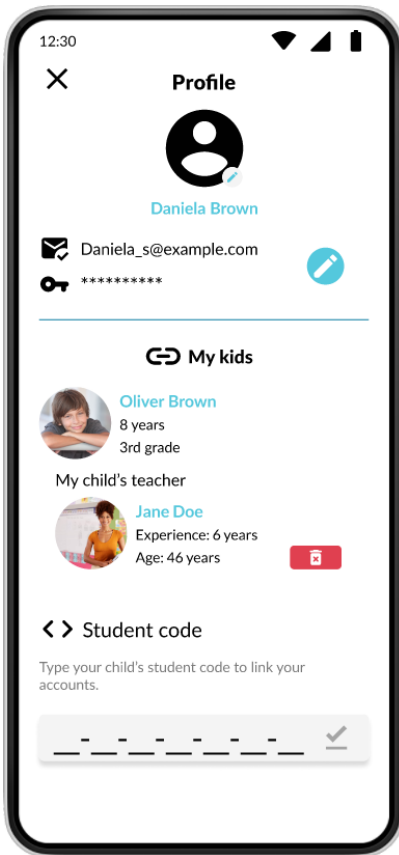





My profile



In your profile you can find your information to display as a parent.



To visit your profile you must tap on the top right icon with three vertical dots  which is next to the notifications icon .

A menu will be displayed, in which you must select  My profile.

Once there in your profile you will be able to find your information:

- Add or change your profile picture
 1. Tap on your profile picture 
 2. Choose between taking a photo and uploading an image from your files.
 3. Once you have selected the image tap "Done" and your image will be uploaded to your profile.
- Change your password
 1. Tap the edit icon next to your email and password 
 2. The new window will ask you to enter your current password, a new password and repeat the new password.

(If you need to change your email address you can contact us at

support@letterorder.com)

3. Tap  to finish.

The "Your password has changed" legend confirms the change.

Revision #5

Created 22 March 2023 18:56:50 by Iris Toland

Updated 16 May 2023 01:45:54 by Maria Valencia