

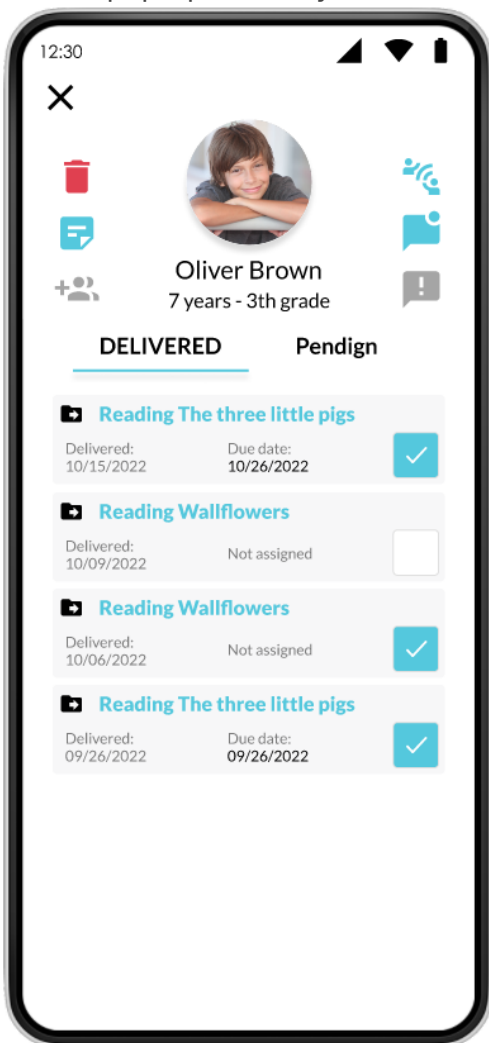


Student profile

The Student Profile allows you to have a separate view of each student, view individual options, and see a list of assigned, submitted, and pending activities that you can monitor.

1. Tap  located in the top menu to go to students section.
2. To access the individual profile, tap the student name or  icon.
3. On the pop-up screen you will see the options created for the individual student.



The tools available from there are:

- Delete a Student
- [Create an individual note](#)
- [Add the student to a group](#)
- [Schedule a meeting](#)
- Send a message

- [Submitted or pending activities](#)
-

Revision #7

Created 14 April 2023 01:49:52 by Maria Valencia

Updated 16 May 2023 01:39:43 by Maria Valencia