







My profile

In your profile you can find your information to display as an interventionist.

To visit your profile you must tap on the top right icon with three vertical dots  which is next to the notifications icon .

A menu will be displayed, in which you must tap . Once there in your profile you will be able to find your information:

- Add or change your profile picture
 1. Tap on your profile picture 
 2. Choose between taking a photo and uploading an image from your files.
 3. Once you have selected the image tap "Done" and your image will be uploaded to your profile.
- Change your password
 1. Tap on the edit icon next to your email and password 
 2. The new window will ask you to enter your current password, a new password and repeat the new password.
(If you need to change your email address you can contact us at support@letterorder.com)
 3. Tap  button. The legend "Your password has changed" confirms the change.
- Your teacher code: which you can share with your students so that they can add you as their new teacher.

Revision #12

Created 21 March 2023 20:43:06 by Maria Valencia

Updated 20 July 2023 01:09:16 by Maria Valencia